Systematic Review and Meta-analysis on the Application of Bacteria for the Biodegradation of Plastics

Yeser Diequer López Ramos, Eng.¹⁽⁶⁾, Carlos Alberto Castañeda Olivera, DSc.¹⁽⁶⁾, Jayson Jair Galecio Mio, Eng.¹⁽⁶⁾, and Geraldine Karito Guadalupe Sandoval, Eng.¹⁽⁶⁾

¹Professional School of Environmental Engineering, Universidad César Vallejo, Lima, Peru

lopezramosyeser@gmail.com, ccastanedao@ucv.edu.pe@gmail.com, galecio2210@gmail.com, and gsndoval.ing@gmail.com

Abstract– The accumulation of plastic waste is a problem that affects terrestrial and marine ecosystems, in addition to altering the quality of life of humans. The purpose of this research was to evaluate, through a systematic review and meta-analysis, the biodegradation of plastics using different species of bacteria. The study had a quantitative approach, applied type, non-experimental design of documentary review and descriptive-explanatory level. A total of 502 studies were collected from Scopus and Web of Science databases, in the period from January 2012 to September 2021. The results showed that Pseudomona sp. bacteria biodegraded lowdensity polyethylene (LDPE) by 1.8%, while Pseudomona AK31 reduced the mass of polystyrene (PS) by 19.9%. Regarding colonial growth, a bacterial consortium had a growth of 1.9E+06 CFU/mL and the bacterium Bacillus paralicheniformis had a growth of 6E+5 CFU/mL, both on polyurethane films for 30 days. Finally, it is concluded that bacterial strains can degrade plastics and for the evaluation it is necessary to know their bacterial population and the mass reduction of the polymer.

Keywords-- plastic, biodegradation, bacteria, enzyme, systematic review, meta-analysis.

I. INTRODUCTION

The accumulation of plastic waste generates negative impacts on the environment because polymeric compounds are resistant to degradation and very persistent, reaching the point of saturation and generating contamination of the planet's soil, oceans and air [1]-[5]. This impact is increased because humanity has produced more than 6 billion metric tons of plastics, of which only 9% is recycled [6]. Another aspect is that plastic has diverse applications substituting glass, wood, metal and other products, being an important part of the world economy [7]. So, if this indicator is maintained, in 2050 there will be about 96 billion tons of plastic waste [8], [9].

In view of this problem, several studies show the use of bacteria as a possible solution for the biodegradation of plastics. Among the microorganisms studied, bacteria such as Arthrobacter sp, Pseudomonas sp, Thermobifida fusca, Ideonella sakaiensis were used in the biodegradation of high-density PET plastics [6] and [10]. The strains of Pseudoxanthomonas sp. NyZ600 that biodegrade bisphenol-A(PC) polycarbonate [11], prokaryotes such as Alcanivorax and Marinobacter that biodegrade polyethylene (PE) and

Digital Object Identifier: (only for full papers, inserted by LACCEI). **ISSN, ISBN:** (to be inserted by LACCEI). **DO NOT REMOVE** polypropylene (PP) Paenibacillus [12]-[14], and Corynebacterium that biodegrade polystyrene foam (EPS) [15], the bacterial strain AKS31 that biodegrades polyurethane (PUR) [16] and the bacterium Alcaligenes faecalis LNDR-1 These biodegrades polyethylene bags that [17]. microorganisms are an innovative field for research and can be applied in the control of these synthetic solid wastes.

Bacteria are prokaryotic organisms present in all types of marines, terrestrial and aerial habitats. The aerobic and anaerobic condition of these microorganisms such as methanotrophs (methane producers) or the Pseudomonas group, are exploited in the biological degradation of synthetic plastics [18]. The main component of bacteria are enzymes that degrade a specific type of polymer, even these enzymes can be synthesized in laboratories for a larger scale application for the solution of this problem [19].

The research developed contributes to have an alternative for the treatment of plastics that alter the living conditions of living beings. The application of bacteria in the process of biodegradation of plastics is considered an effective and accepted method since it is a process that does not generate negative impacts on the environment. On the other hand, the use of bacteria represents variable costs according to the development of the technology, requiring laboratory practices to carry out diverse tests and to be able to identify the types of potential bacteria, as well as the synthesis of effective enzymes in the biodegradation of plastics. In addition, the use of microorganisms could be an alternative in the development of an eco-efficient management system in the reduction of solid waste, thus reducing the impact on the environment.

Therefore, the present research through systematic review evaluated the effectiveness of the application of bacteria in the biodegradation of various types of plastics between the years 2012 to 2021, identifying the groups of bacteria that have higher efficiency in the biodegradation of plastics, determining the operational conditions in the process of biodegradation of plastics by bacteria, and determining the process of reduction of plastics in biodegradation.

II. METHODOLOGY

A. Approach, type, design and level of research

The study had a quantitative approach, applied type, nonexperimental design of documentary review and descriptiveexplanatory level.

B. Sources of information and search strategy

The systematic review of the present study was developed based on the statistical approach of meta-analysis. The scientific articles were extracted from reliable database sources, such as Scopus, Web of Science and ScienceDirect. Regarding the time of publication, it was limited from January 2012 to September 2021. The search for information in the database was carried out systematically using keywords referring to plastic. The search string established was ((bacteria OR bacterium OR bacterial) AND ("plastic biodegradation" OR "biodegradation of plastic" OR "plastic bio-degradation" OR "bio-degradation of plastic" OR "plastic degradation" OR "degradation of plastic" OR "polymer biodegradation" OR "bio-degradation of polymer" OR "polymer degradation" OR "degradation of polymer")). All the information search was performed in the English language. In addition, the references of the reviews were taken into account to analyze the most relevant studies.

C. Inclusion and exclusion criteria

For the research, duplicate papers were eliminated based on title and keywords. The abstracts of the selected articles were then reviewed and articles unrelated to the research topic were excluded. Subsequently, the articles were downloaded for full-text review.

The different inclusion criteria are defined as follows:

1. All research that showed the degradation of various types of plastics by different types of bacteria were included. The selection of this criterion was based on the process of biodegradation of plastics by a specific type of bacteria or a potentially active consortium.

2. All the articles selected were those that identified the operational conditions of the process of biodegradation of plastics by bacteria. The parameters studied are temperature (T°) , pH, bacterial nature, types of enzymes, degradation time, among others.

3. All researches with insufficient data on operational conditions were excluded.

4. All investigations that considered the mass reduction of plastic by bacteria were included; also, bacterial growth in the plastic degradation process was considered.

5. All investigations that considered the degradation of plastics by bacteria without presenting data such as the level of polymer mass reduction and colonial growth were excluded.

6. All investigations that considered degradation of plastics by other organisms (fungi, insects, algae, etc.) were excluded.

D. Article selection and information extraction

Each potentially eligible article was reviewed for data collection (using validated data collection forms). The information of each article was extracted and summarized considering the following factors: (a) author(s) and year of publication; (b) types of bacteria with plastic degrading capacity; (c) operational conditions in the biodegradation

process (T°, pH, contact time); (d) reduction of plastic mass (mg); (e) initial and final population of bacterial colonies (CFU/mL); (f) types of enzymes; (g) bacterial nature (CFU/mL).

E. Evaluation of methodological quality

The Newcastle-Ottawa scale was used to evaluate the methodological quality of the included investigations. This checklist was adapted according to the interest of the present investigation, analyzing 2 dimensions: selection and outcome. The selection indicates whether the different types of bacteria presented the ability to degrade the different types of synthetic plastics under different conditions. While, the result section was established by the growth of the bacterial population in the degradation process of the plastics, and the mass reduction of the plastic by bacterial activity. Finally, each section (selection and result) was evaluated with the criteria of "Yes" and "No" to determine the quality standards of information whether it is good, acceptable and bad [20]-[23].

F. Data meta-analysis

RevMan 5.4.1. software, widely used in data review and analysis, was used. This statistical program is applied in systematic reviews and meta-analysis. For the heterogeneity of the investigations, the forest diagram was used, which is elaborated with the Chi2 and I2 statistical tests.

Dichotomous data were used, which were presented and compared with the Odds Ratio (OR) meta-analysis criterion. Effect estimates were developed with 95% confidence intervals. Heterogeneity of the investigations was assessed through visual analysis of the forest plot in order to determine the overlap of confidence intervals. In addition, the Chi2 statistic indicates the differentiation of the results, as well as the compatibility of them by performing a random selection of data. The p-value determines the heterogeneity of the investigations.

The results of each investigation were directed to an environmental approach, and the use of bacteria were subject to bacterial growth in the plastic biodegradation process (either as a single species or the application of a bacterial consortium) and the mass reduction of plastic by bacterial activity.

III. RESULTS AND DISCUSSION

A. Inclusion and exclusion of studies

The meta-analysis follows a specific sequence and therefore Figure 1 shows the flow diagram of the selection of the research included in the meta-analysis. A total of 502 articles were identified through the search of the databases described above. The different inclusion criteria defined were evaluated as explained below. Of the 502 selectable articles, 131 studies were excluded because of the type of document (reviews, conference paper, data paper, among others), 128 studies were excluded because they were duplicated in the databases (Scopus and Web of Science) and the rest because they were not related to the subject of the study. A total of 183 studies were obtained for the full-text review, and 168 studies were excluded for not having arguments related to the subject matter, such as the application of other microorganisms, insufficient data on operational conditions, among others. In total, 15 studies were selected and registered for the final evaluation. For the meta-analysis, only 10 studies were analyzed, which complied with the same working conditions, considered a minimum of two tests to evaluate the reduction in mass of plastic by bacterial activity and used additives or bacterial consortia.

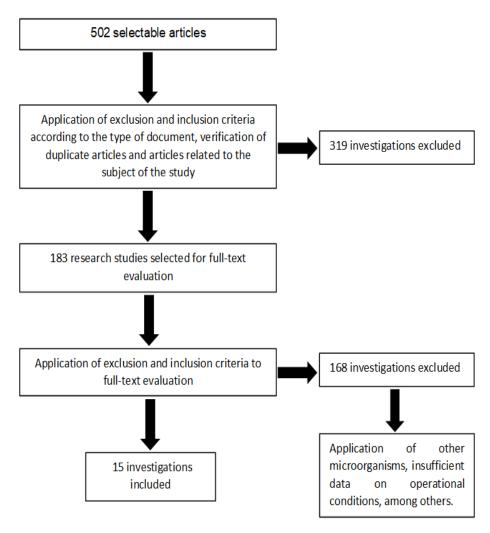


Fig. 1 Flowchart for selection of included and excluded research

B. Description of the included research

For the description of the included research, Table 1 shows that the majority of selected research was located in the Web of Science database with 9 articles versus 6 articles in the Scopus database. Each study evaluated the effectiveness of bacteria, either a species or a consortium with biodegrading function on plastics. A variety of bacteria were identified in the selected studies, with the genus Pseudomona and the genus Bacillus being the bacterial strains with the greatest

application in the degradation process. The countries where studies of bacteria for the biodegradation of plastics were carried out were India, China and the Republic of Korea. The operational conditions taken into account were T° and pH as fundamental factors in the process of biodegradation of plastics by bacteria. Suitable conditions for an efficient biodegradation process were at a temperature of 30 to 37 °C and pH of 7 to 9.

TABLE I	
CHARACTERISTICS OF STUDIES FOR THE SYSTEMATIC REVIEW AND META	-ANALYSIS

Nro.	Journal	Database	Bacterium	Geographical scope	Author (s)	
1	MDPI	Web of Science	Pseudomona aeruginosa	Seul, Korea	[1]	
2	Marine Pollution Bulletin	Scopus	Scopus Alltermonas australica Cobetia sp. Gujarat, India		[24]	
3	Journal of Hazardous Materials	Web of Science Rhodobacterales Oceanospirillales Chania, Greece Burkholderiales Chania, Greece		[25]		
4	International Biodeterioration y Biodegration	Web of Science	Bravibacillus ens		[26]	
5	International Biodeterioration y Biodegration	Web of Science	Methylocella sp. Methylocystis sp	Bangkok, Thailand	[18]	
6	Journal of pure and applied microbiology JPAM	Web of Science	Enterobacter cloacae AKS7	Bengal, India	[27]	
7	Environmental science and pollution research	Web of Science	Alcaligenes faecalis LNDR-1	Kolkata, India	[17]	
8	Environ Sci Pollut Res	Scopus	Pseudomonas putida	Taipei China	[28]	
9	Chemosphere	Scopus	Bacillus sp. Paenibacillus s.	Incheon, República de Korea	[29]	
10	Heliyon	Scopus	Pseudomona aeruginosa strain ISJ14	Uttarakhand, India	[30]	
11	Polymer Degradation and Stability	Web of Science	Pseudomonas sp. Bacillus sp. Peshawar, Pakistan		[31]	
12	Science of the Total Enviroment	ScienceDirect / Scopus	Bacillus paralicheniformis G1	Chennai, India	[32]	
13	Science of the Total Enviroment	ScienceDirect / Scopus	Pseudomona sp. YJB6	Hong Kong, China	[32]	
14	Journal of Environmental Management	Web of Science	Enterobacter sp. Pseudomonas sp.	Karnataka, India	[34]	
15	Biotech	Web of Science	Pseudomona AK31	Kolkata, India	[16]	

In relation to the Scopus database (Figure 2) it was observed that publications on microplastic contamination developed from 2018 and had a significant increase from 2019 to 2020. While, in the Web of Science database (Figure 3), the scientific production was increasing from the year 2011 to 2020, being the last two years with the highest amount of research.

It is evident that in the last years (2019 - 2020) there was a growing interest of the scientific community on microplastic pollution in aquatic environments due to the fact that ensuring the quality of water resources is of utmost importance to conserve aquatic species and for human health.

C. Bacterial growth and plastic mass reduction

The growth of the bacterial population is related to the degradation of plastics. Figure 2 indicates the relationship of

bacterial growth, and Figure 3 mentions the reduction of plastic mass by bacterial action. Microorganisms require a favorable medium for obtaining compounds and energy to develop; therefore, polymers serve as a nutritional and energy source for bacteria. [18] performed the inoculation of 2E+11 CFU/mL of Rhodobacteriales strains, incorporating oxygen and methane gases in doses of 18 and 10%; obtaining values of 4.5E+11 and 2.7E+6 CFU/mL and a polymer reduction of 20%. On the other hand, [27] increased the bacterial population by 2.2E+6 CFU/mL and 2.4E+6 CFU/mL, using doses of mineral oil (d1=0.01 and d2=0.05%) obtained a polymer reduction of 26.7 and 25.5 mg respectively. These studies showed that colonial growth and plastic reduction are related, especially if an additive is added to improve the effectiveness of polymer mass reduction.

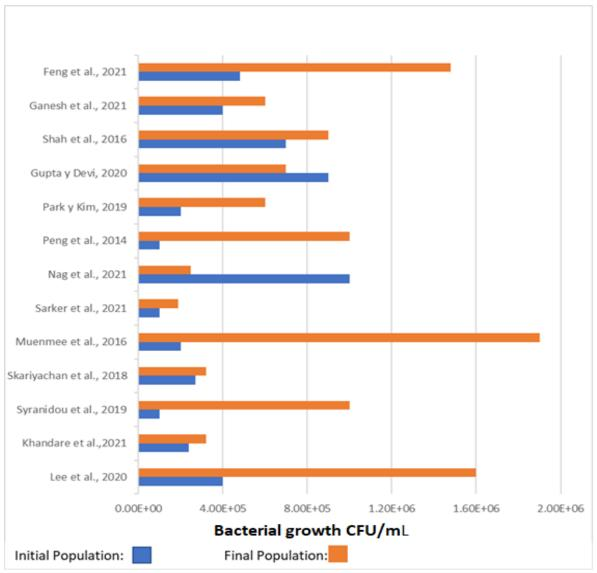


Fig. 2 Level of bacterial growth on plastic films or dust

D. Meta-analysis

For the meta-analysis of the use of bacteria in the mass reduction of different plastics, the Table 2 and the forest plot (Figure 4) show the 10 articles included. These were worked up considering the mass reduction aspect of the plastic by the action of bacterial degradation either by applying an additive or using a bacterial consortium. This is represented by the polygon at the bottom of the graph, and the edges represent the limit of the confidence interval. In addition, in the same graph (Figure 4), the Odds Ratio presented a value of 0.79, indicating that the reductions in plastic mass increased by 21% from trial 1 to trial 2. Another aspect to consider is that the investigations included obtained a statistical heterogeneity of P=0.01 and I2=58 %, indicating that the results of trials 1 and trial 2 present a moderate variability. Regarding the weight values (Weight), the studies of [16], [28] and [18] presented values of 19.9%, 17.5% and 15.1%, respectively, which indicated that these studies were able to degrade the polymers to a greater extent by using additives or bacterial consortia.

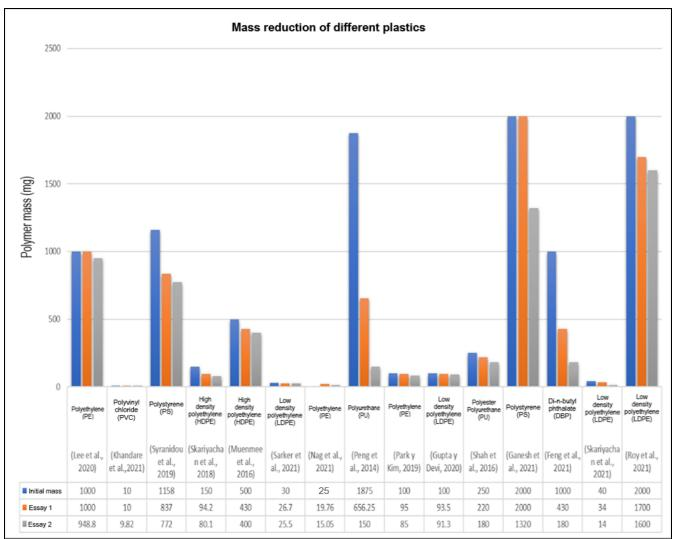


Fig. 3 Mass reduction of different types of plastic by bacterial action

TABLE II

USE OF DIFFERENT ADDITIVES OR BACTERIAL CONSORTIA TO IMPROVE THE BIODEGRADATION OF PLASTICS BY BACTERIA

Use of additives (mL)		Polymer 1	mass reduction	(mg)	Application of additives or	Authors	
Dose 1	Dose 2	Initial Mass	Essay 1	Essay 2	bacterial consortia		
1	2	150	94.2	80.1	E1: polymer portion E2: polymer strips	[26]	
1	2	500	430	405	MOR CH4 E1: L1: 15;70 and 140 cm E2: L2:140 cm	[18]	
1	5	30	26.7	25.5	Mineral oil	[27]	
0.2	1.5	1875	712.5	656.3	pH control according to additives	[28]	
2	5	100	95	85	E1: control	[29]	

					E2: bac. inoculation	
6.5	8.7	100	93.5	91.3	E1: MSM E2: BHM	[30]
10	30	250	220	180	E1: 1 strain E2: bacterial consortium	[31]
1	5	250	220	180	E1: PVA+YJB6 E2: SA + PVA + YJB6	[33]
15	25	40	34	14	Cons. Bac. + Dung Bac/bacterial consortium	[34]
100	10	2000	00	1700	E1: laboratory E2: microcosm	[16]

	Essay 1 Essay 2		Odds Ratio		Odds Ratio						
Study or Subgroup	Events	Total	Events	Total	Weight	M-H, Random, 95% Cl		М-Н,	Random, 95	5% CI	
Feng et al. 2016	180	400	220	400	11.1%	0.67 (0.51, 0.88)			-		
Gupta y Devi, 2020	91	185	94	185	7.1%	0.94 [0.62, 1.41]			+		
Muenmee et al., 2016	405	835	430	835	15.1%	0.89 (0.73, 1.07)			+		
Park y Kim, 2019	85	180	95	180	6.9%	0.80 (0.53, 1.21)			-+		
Peng et al., 2014	656	1462	713	1462	17.5%	0.85 (0.74, 0.99)			•		
Roy et al., 2021	1600	3300	1700	3300	19.9%	0.89 (0.80, 0.98)			•		
Sarker et al., 2021	26	53	27	53	2.6%	0.93 (0.43, 1.99)			-		
Shah et al., 2016	180	400	220	400	11.1%	0.67 (0.51, 0.88)			-		
Skariyachan et al., 2018	80	174	94	174	6.8%	0.72 [0.48, 1.10]			-+		
Skariyachan et al., 2021	14	44	34	44	1.8%	0.14 (0.05, 0.35)					
Total (95% CI)		7033		7033	100.0%	0.79 [0.69, 0.90]			•		
Total events	3317		3627								
Heterogeneity: Tau ² = 0.02; Chi ² = 21.51, df = 9 (P = 0.01); I ² = 58%										40	400
Test for overall effect: Z = 3.55 (P = 0.0004)							0.01	0.1	1	10	100
								Essay 1		Essay 2	

Fig. 4 Meta-analysis of mass reduction by bacterial activity using additive

IV. CONCLUSIONS

The systematic review and meta-analysis showed that the use of bacteria in the biodegradation of plastics is favorable, obtaining biodegradation percentages of 19.9%. Among the main results were:

1. Bacteria of the genus Pseudomona and Bacillus were recognized as the most used microorganisms in the biodegradation of plastics due to the fact that these strains are effective in the biodegradation of polymers.

2. It was determined that the operational conditions that most influence the biodegradation process of plastics is the application of additives to improve bacterial activity, obtaining maximum mass reduction percentages of 19.9%. In addition, most research indicated that the average temperature of bacterial activity is 25 to 50°C and they work at pH values of 7.5 to 8.

3. The relationship between bacterial growth and the reduction in mass of the films or powder of a polymer was determined, indicating that the higher the bacterial concentration, the greater the reduction in the mass of the plastic. As an example, inoculation of the bacterium Methylocella sp with an initial population of 4. E+07 CFU/mL

in a 2000 mg polystyrene (PS) sample increased the bacterial population to 3E+8 CFU/mL and the mass of the PS was reduced by 1320 mg.

ACKNOWLEDGMENTS

The authors would like to thank "Investiga UCV" of the Universidad César Vallejo for financial support for the publication of this research.

REFERENCES

- [1] J. Lee, Y. Guo, J. Belgodere, A. Al Harraq, A. Hymel, A. Pete, K. Valsaraj, M. Benton, M. Miller, J. Jung, B. Bharti, Lignin–Zein Composite: Synthesis, Three-Dimensional Printing, and Microbial Degradation, ACS Sustainable Chem. Eng., Vol. 9, 4, 1781-1789, 2021
- [2] A. Amobonye, P. Bhagwat, S. Singh, S. Pillai, Plastic biodegradation: Frontline microbes and their enzymes, Science of The Total Environment, Vol. 759, 143536, 2020.
- [3] S. Prudnikova, S. Evgrafova, T. Volova, Metabolic activity of cryogenic soils in the subarctic zone of Siberia towards "green" bioplastics, Chemosphere, Vol. 263, 128180, 2021.
- [4] M. Potrykus, V. Redko, K. Glowacka, A. Piotrowicz, P. Szarlej, H. Janik, L. Wolska, Polypropylene structure alterations after 5 years of natural degradation in a waste landfill, Science of The Total Environment, Vol. 758, 143649, 2021.

- [5] R. Gao and C. Sun, A marine bacterial community capable of degrading poly (ethylene terephthalate) and polyethylene, Journal of Hazardous Materials, Vol. 416, 125928, 2021.
- [6] S. Lee and M. Kim, Isolation of bacteria degrading poly(butylene succinate-co-butylene adipate) and their lip A gene, International Biodeterioration & Biodegradation, Vol. 64, 3, 184-190, 2010.
- [7] A. Urbanek, J. Rybak, M. Wróbel, K. Leluk, A. Mironczuk, A comprehensive assessment of microbiome diversity in Tenebrio molitor fed with polystyrene waste, Environmental Pollution, Vol. 262, 114281, 2020.
- [8] N. Gunawan, M. Tessman, A. Schreiman, R. Simkovsky, A. Samoylov, N. Neelakantan, T. Bemis, M. Burkart, R. Pomeroy, S. Mayfield, Rapid biodegradation of renewable polyurethane foams with identification of associated microorganisms and decomposition products, Bioresource Technology Reports, Vol. 11, 100513, 2020.
- [9] B. Mongili, A. Abdel, S. Fraterrigo, E. Batuecas, A. Re, S. Bocchini, D. Fino, Novel insights in dimethyl carbonate-based extraction of polyhydroxybutyrate (PHB), Biotechnology for Biofuels and Bioproducts, Vol. 14, 13, 2021.
- [10]R. Kumar, P. Pandit, D. Kumar, Z. Patel, L. Pandya, M. Kumar, C. Joshi, Joshi M., Landfill microbiome harbour plastic degrading genes: A metagenomic study of solid waste dumping site of Gujarat, India, Science of The Total Environment, Vol. 779, 146184, 2021.
- [11]W. Yue, C. Yin, L. Sun, J. Zhang, Y. Xu, N. Zhou, Biodegradation of bisphenol-A polycarbonate plastic by Pseudoxanthomonas sp. strain NyZ600, Journal of Hazardous Materials, Vol. 416, 125775, 2021.
- [12]S. Capello, G. Caruso, E. Bergami, A. Macri, V. Venuti, D. Majolino, I. Corsi, New insights into the structure and function of the prokaryotic communities colonizing plastic debris collected in King George Island (Antarctica): Preliminary observations from two plastic fragments, Journal of Hazardous Materials, Vol. 414, 125586, 2021.
- [13]Y. Song, R. Qiu, J. Hu, X. Li, X. Zhang, Y. Chen, W. Wu, D. He, Biodegradation and disintegration of expanded polystyrene by land snails Achatina fulica, Science of The Total Environment, Vol. 746, 141289, 2020.
- [14]G. Hase, A. Bellan, B. Karolski, L. Bispo, E. Aquino, C. Oller, R. Giudici, V. Pizzocchero, M. Basaglia, T. Morosinotto, Light excess stimulates Poly-beta-hydroxybutyrate yield in a mangrove-isolated strain of Synechocystis sp., Bioresource Technology, Vol. 320, 124379, 2021.
- [15]A. Peydaei, H. Bagheri, L. Gurevich, N. De Jonge, J. Lund, Mastication of polyolefins alters the microbial composition in Galleria mellonella, Environmental Pollution, Vol. 280, 116877, 2021.
- [16]R. Roy, G. Mukherjee, A. Das, P. Tribedi, A. Kumar, Isolation of a soil bacterium for remediation of polyurethane and low-density polyethylene: a promising trool towards sustainable cleanup of the environment, 3 Biotech, Vol. 11, 29, 2021.
- [17]M. Nag, D. Lahiri, B. Dutta, G. Jadav, R. Ray, Biodegradation of used polyethylene bags by a new marine strain of Alcaligenes faecalis LNDR-1, Environmental Science and Pollution Research, Vol. 28, 41365-41379, 2021.
- [18]S. Muenmee, W. Chiemchaisri, C. Chiemchaisri, Enhancement of biodegradation of plastic wastes via methane oxidation in semi-aerobic landfill, International Biodeterioration & Biodegradation, Vol. 113, 244-255, 2016.
- [19]V. Pirillo, L. Pollegioni, G. Molla, Analytical methods for the investigation of enzyme-catalyzed degradation of polyethylene terephthalate, FEBS Journal, Vol. 288, 4730-4745, 2021.
- [20]M. Aquije, C. Zanabria, C. Castañeda, N. Jave, A. Benites, T. Cabello, Systematic Review And Meta-Analysis Of The Application Of Microorganisms For The Cr(VI) Removal From Tannery Effluents, 19th LACCEI, 2021.
- [21]P. Acruta, L. Leyva, C. Castañeda, Remediation of hydrocarboncontaminated soils using bacterial biomass: Systematic review and metaanalysis, Proceedings of the 20th LACCEI, 2022.
- [22]C. Castañeda-Olivera, G. Guadalupe, R. Cabello, E. Acosta, D. Lzarzaburu, A. Gutiérrez, Systematic Review and Meta-analysis on the Use of Metal Nanoparticles in the Remediation of As and Pb Contaminated Soils, Chemical Engineering Transactions, 101, 91-96, 2023a.

- [23]C. Castañeda-Olivera, R. Belahonia, R. Cabello, E. Benites, G. Guadalupe, Use of Micro/Nanobubbles for the Treatment of Polluted Effluents: A Systematic Review and Meta-analysis in Relation to BOD and COD, Chemical Engineering Transactions, 101, 85-90, 2023b.
- [24]S. Khandare, D. Chaudhary, B. Jha, Bioremediation of polyvinyl chloride (PVC) films by marine bacteria, Marine Pollution Bulletin, Vol. 169, 112566, 2021.
- [25]E. Syranidou, K. Karkanorachaki, F. Amoretti, A. Avgeropoulos, B. Kolvenbach, M. Zhou, F. Fava, P. Corvini, N. Kalogerakis, Biodegradation of mixture of plastic films by tailored marine consortia, Journal of Hazardous Materials, Vol. 375, 33-42, 2019.
- [26]S. Skariyachan, A. Patil, A. Shankar, M. Manjunath, N. Bachappanavar, S. Kiran, Enhanced polymer degradation of polyethylene and polypropylene by novel thermophilic consortia of Brevibacillus sps. and Aneurinibacillus sp. screened from waste management landfills and sewage treatment plants, Polymer Degradation and Stability, Vol. 149, 52-68, 2018a.
- [27]R. Sarker, P. Paul, S. Das, S. Chatterjee, P. Chakraborty, P. Tribedi, Exploration of Strategies for the Enhanced Biodegradation of Low-Density Polyethylene (LDPE) by A Soil Bacterium Enterobacter Cloacae AKS7, J Pure Appl Microbiol, Vol. 15, 3, 1266-1278, 2021.
- [28]Y. Peng, Y. Shih, Y. Lai, Y. Liu, Y. Liu, N. Lin, Degradation of polyurethane by bacterium isolated from soil and assessment of polyurethanolytic activity of a Pseudomonas putida strain, Environ Sci Pollut Res., Vol. 21, 16, 9529-9537, 2014.
- [29]S. Park and C. Kim, Biodegradation of micro-polyethylene particles by bacterial colonization of a mixed microbial consortium isolated from a landfill site, Chemosphere, Vol. 222, 527-533, 2019.
- [30]K. Gupta and D. Devi, Characteristics investigation on biofilm formation and biodegradation activities of Pseudomonas aeruginosa strain ISJ14 colonizing low density polyethylene (LDPE) surface, Heliyon, Vol. 6, 7, e04398, 2020.
- [31]Z. Shah, M. Gulzar, F. Hasan, A. Shah, Degradation of polyester polyurethane by an indigenously developed consortium of Pseudomonas and Bacillus species isolated from soil, Polymer Degradation and Stability, Vol. 134, 349-356, 2016.
- [32]A. Ganesh, M. Hinduja, K. Sujitha, N. Nivedha, G. Dharani, Biodegradation of polystyrene by deep-sea Bacillus paralicheniformis G1 and genome analysis, Science of The Total Environment, Vol. 774, 145002, 2021.
- [33]N. Feng, Y. Feng, Q. Liang, X. Chen, L. Xiang, H. Zhao, B. Liu, G. Cao, Y. Li, H. Li, Q. Cai, C. Mo, M. Wong, Complete biodegradation of di-nbutyl phthalate (DBP) by a novel Pseudomonas sp. YJB6, Science of The Total Environment, Vol. 761, 143208, 2021.
- [34]S. Skariyachan, N. Taskeen, A. Kishore, B. Venkata, G. Naidu, Novel consortia of Enterobacter and Pseudomonas formulated from cow dung exhibited enhanced biodegradation of polyethylene and polypropylene, Journal of Environmental Management, Vol. 284, 112030, 2021b.